

# END-12

In-pavement Runway End Light (12-inch)

### Compliance with Standards

CAAC: AC-137-CA-2015-03 SAC: GB/T 7256 ICAO: Annex 14, Volume 1 IEC: TS 61827 FAA: AC 150/5345-46 NATO: STANAG 3316

### Application/Use

Runway end light

### Features

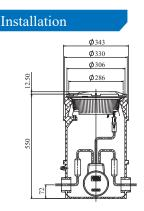
- Proprietary prism structural design and manufacturing process to ensure excellent optical performance
- Self-alignment optical component without need of recalibration when replacing bulb as well as optical components
- Filter with improved coating process, featuring good transmittance, high bonding and excellent thermo stability
- Upper cover with flat out-light surface to prevent from water buildup and ensure high luminous efficiency
- Upper cover with equal-strength design and forging craft, which has premium mechanical and barrier capacity, and shock resistance ability
- Smooth and sleek upper cover to prevent from damaging aircraft tires
- Lighting fixture made of highly conductive aluminum alloy, which ensures good heat dispersion
- Bulb Fixed mount suspension design to effectively prolong bulb's lifetime
- Main structure made of corrosion-resistant aluminum alloy with special special anodic oxidation treatment, all fasteners are made of stainless steel, suitable for harsh environment application
- High-precision parts and components machining to ensure all dimensional quality and precision
- IP68-grade, that can withstand inner pressure of up to 138kpa or water pressure generated from aircrafts' impact on the optical window
- Interchangeable, modular-designed components, applicable for all kinds of 12-inch inpavement lights (halogen type), which effectively runs down the inventories.



### Ordering Information

	END-12-105-R
Туре —	
END-12=12 inch In-pavement	
Power Runway End Light	
105=1×105W	
Beam Color R=Red	

\* Please provide detailed installation info while ordering, spare parts and accessories should be separately ordered with specific order no.



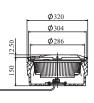


Fig. 1 On 12" deep base Fig. 2 On 12" shallow base \* Please find detailed information in installation manual

### Structure

- 1. Upper cover
- 2. Prism Gasket Sleeve
- 3. Prism
- 4. Prism Gasket
- 5. Prism Pressing Bracket
- 6. Light Body Gasket
- 7. Filter
- 8. Lampholder
- 9. Lamp
- 10. Mounting Plate
- 12. Terminal Block
- 12. Inner Cover
- 13. Valve
- 14. Plug



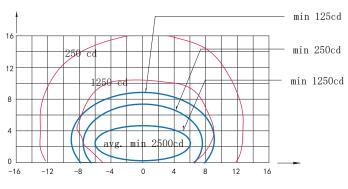
# END-12

In-pavement Runway End Light (12-inch)

## Light Source

Lamp: One 105W/6.6A reflecotor halogen lamps.

### Photometric Data



END-12 (Red), ICAO Figure A2-8, FAA L-850D

Application		M ain beam		Color	Required min avg.	Actual
		Н	V	Color	cd	avg. cd
END-12	ICAO Figure A2-8/ FAA L-850D	±6°	0.25° to 4.75° / 0.2° to 4.7°	Red	2500	3128

## Spare parts

4444444444

.....

Struc No.	Part Name	Order No.	Description
2	Prism Gasket Sleeve	43107	Prism Gakset Sleeve (H33.8)
3	Prism	31141	Prism (oversized)
4	Prism Gasket	43307	Prism Gasket (62×47)
5	Prism Pressing Bracket	43208	Prism Pressing Bracket (62×55)
6	Light Body Gasket	41135	"O" Ring Seal (228.27×2.62)
7	Filter	31316-R	Filter-Red (53×36)
8	Lamp Holder	942133	28° Lamp Holder (assy)
9	Lamp	L64339	Halogen Lamp, 105W/6.6A
11	Terminal Block	941201	Ceramic Terminal Block Assy for In-pavement Lights
13	Valve	941801	Valve Inside Assy
14	Plug	HT70603	Secondary Cable Connector - Style 6 Plug

## Packing Data

1 light w/o base Unit net weight: 6.7 kg 1 light w/ 12" shallow base Unit net weight: 11.1 kg Packing size: 330×330×150 mm<sup>3</sup> Gross weight: 7.3 kg Packing size: 340×340×190 mm<sup>3</sup> Gross weight: 11.8 kg

### Accessories

Sn	Order No.	Description
1	SB-12	12" Shallow Base Assy
2	DB-12	12" Deep Base Assy
3	41115	12" Base O-ring Gasket
4	51121	12" Lamp Holder
5	ITF-300-066	200W Isolation Transformer
6	REC7	Secondary Cable Receptacle Style 7

2

2

\* All rights reserved, subject to modifications